

# AA-7000 Series

Shimadzu Atomic Absorption Spectrophotometers





# AA-7000 Series

Shimadzu Atomic Absorption Spectrophotometers

**Reaching Even Greater Heights** 

Enhanced Flame Analysis

World-Class High-Sensitivity Furnace

Improved Dual Atomizer System

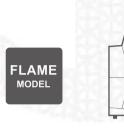
Advanced Safety Technology

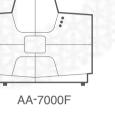
## Contents

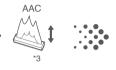
P 06 - Enhanced Flame Analysis	P 18 - Supports System Management and Accuracy Management
P 08 - World-Class High-Sensitivity Furnace	P 20 - Standard Parts / PC / Software
P 10 - Improved Dual Atomizer System	P 21 - Optional Accessories / Related Products
P 12 - Advanced Safety Technology	P 24 - Specifications
P 14 - Dual-Background Correction Functions	P 26 - Installation Conditions
P 16 - Clear, Easy-to-Use Software	

# **System Configuration can Evolve with Your**

The AA-7000 Series can be upgraded by adding units to allow the system to handle the analysis targets.

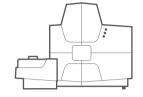






ASC

ASC

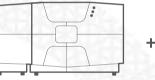


AA-7000F Manual Burner System



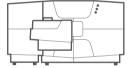
AA-7000F Auto Burner System

FURNACE MODEL



AA-7000G + GFA-7000

•.	•	•	)	
	•		•	



AA-7000G Auto Sampler System

## **Major Fields of Application**

## Analysis Sensitivities

AA-7000 Series supports a wide range of analysis applications.





Seawater, river water, effluent, sludge, air-borne dust

Metals, Semiconductors, Ceramics Metals, minerals, glass, ceramics, IC chips



Petroleum, Chemicals, Polymers Petroleum, oil, catalysts, chemical products, biodiesel

Medical, Biology, Pharmaceuticals Blood, animals, plants, drugs, food products

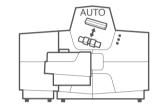
									Flame					Furnace			
											1			1	1	1	$\sim$
			C	Concen	tration	limit c	of dete	ction	<0.01	0.01 ~0.09	0.1 ~0.9	1~		<0.01	0.01 ~0.09	0.1 ~0.9	1~
												(ppm)	_				(ppb)
Η																	He
Li	Be											В	С	Ν	0	F	Ne
Na	Mg											Al	Si	Р	S	Cl	Ar
K	Ca	Sc	Ti	V	Cr	Mn	Fe	Co	Ni	Cu	Zn	Ga	Ge	As	Se	Br	Kr
Rb	Sr	Y	Zr	Nb	Mo	Tc	Ru	Rh	Pd	Ag	Cd	In	Sn	Sb	Te	Ι	Xe
Cs	Ba	La	Hf	Та	W	Re	Os	Ir	Pt	Au	Hg	Tl	Pb	Bi	Po	At	Rn
$\mathbf{Fr}$	Ra	Ac															
				Ce	Pr	Nd	Pm	Sm	Eu	Gd	Tb	Dy	Ho	Er	Tm	Yb	Lu
				Th	Pa	U	Np	Pu	Am	Cm	Bk	Cf	Es	Fm	Md	No	Lr

\* May differ according to coexisting substances in the sample.

# **Needs**







AA-7000F Dual Atomizer System





Autosampler

GFA Graphite Furnace Atomizer

AUTO Dual Atomizer System J Automatic adjustment of atomizer Automatic serach of burner height Ц

\*1 Requires ASC stand kit. \*2 Requires ASK-7000.

\*3 Automatic burner height search function can be used.

## **Flame Selection**

Flame and Measurement Procedures

Air-C2H2 N2O-C2H2 HVG MVU

	_													25			
Η																-	He
Li	Be											В	С	Ν	0	F	Ne
Na	Mg											Al	Si	Р	S	Cl	Ar
Κ	Ca	Sc	Ti	V	Cr	Mn	Fe	Co	Ni	Cu	Zn	Ga	Ge	As	Se	Br	Kr
Rb	$\mathbf{Sr}$	Y	Zr	Nb	Mo	Tc	Ru	Rh	Pd	Ag	Cd	In	Sn	Sb	Te	Ι	Xe
Cs	Ba	La	Hf	Та	W	Re	Os	Ir	Pt	Au	Hg	Tl	Pb	Bi	Po	At	Rn
Fr	Ra	Ac															
				Ce	Pr	Nd	Pm	Sm	Eu	Gd	Tb	Dy	Ho	Er	Tm	Yb	Lu
				Th	Pa	U	Np	Pu	Am	Cm	Bk	Cf	Es	Fm	Md	No	Lr



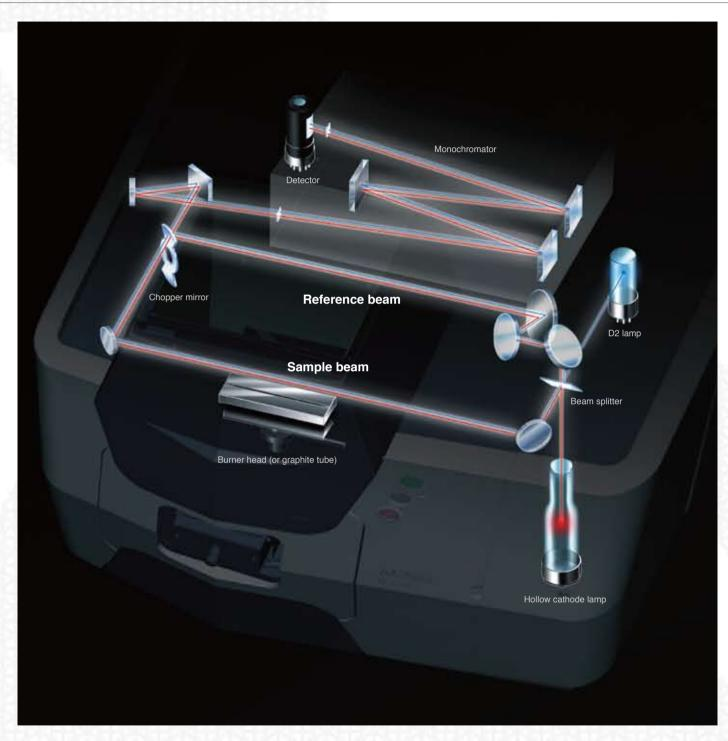
AA-7000F Flame Model



AA-7000G Furnace Model (with options attached)



# **Enhanced Flame Analysis**



## **Double-Beam Optics and Stable Hardware Achieve Superior Stability**

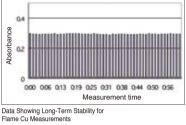
The AA-7000 Series incorporates newly developed 3D double-beam optics.

The optical system has been designed to produce its maximum performance for each measurement method through optimal adjustment of the light beam and light beam digital filter, and by using optical components that restrict light losses.

## Advantages of the Double-Beam System

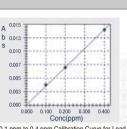
#### Long-term stability

The graph shows the results of measurements on 2 ppm copper (Cu) conducted over at least one hour. (The plot shows mean values for 11 repeated measurements.) Over the course of more than 600 measurements, the instrument achieved a relative standard deviation within 1%.



#### High sensitivity The graph shows the direct

measurement results for 0.1 ppm lead (Pb).



0.1 ppm to 0.4 ppm Calibration Curve for Lead (Pb)

Wethins 270.00m

## Support for Developing Analytical Conditions

#### Automatic gas flow rate optimization

Automatic searching for optimal fuel gas flow rate (Japanese Patent 2099886). It is important to determine the optimal gas flow rate for the flame when using an organic solvent or after changing the burner height. The AA-7000F Series automatically optimizes the gas flow rate by measuring the changes in absorbance between a blank and a standard sample. The difference between the two is displayed on the screen. The gas flow rate achieving the highest sensitivity is detected and this value is automatically set as the gas flow rate value.


#### Automatic burner height optimization (with options attached)

The absorption sensitivity for flame analysis is also affected by the burner height. This results from variations in the flame temperature due to the burner height. The flame temperature is also affected by the matrix components. The optional AAC-7000 adjusts the burner height in 0.5 mm steps to automatically search for the optimal conditions.

## Optional Autosampler Reduces Analysis Workload

#### Low carryover

Great care must be taken to avoid carryover during flame analysis. The new ASC-7000 autosampler rinses the nozzle at the rinsing port on the overflow mechanism after each sample measurement is complete. This ensures 10<sup>-4</sup> max. carryover during the measurements of multiple samples. The graph shows the results of consecutive analyses of 10 ppm, 20 ppm, and 50 ppm sodium (Na) standard solutions in the EMISSION mode. No carryover could be detected when measuring the 10 ppm standard sample immediately after the measuring the 50 ppm Na standard sample.



Conventional method Overflow method Data showing low carryover

## Trace Sample Analysis Using Micro Sampling

#### Micro sampling

At least 1 mL (1000 µL) volume of a liquid sample is required for the continuous intake of sample during normal flame analysis. With micro sampling, however, approximately 50 to 90 µL of sample is injected in one shot into the flame and quantitation is based on the height and area of the peak signal obtained. This method offers the advantages below.

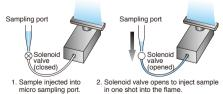
#### Advantages


- · Permits analysis of small sample volumes
- · Multi-element analysis of small sample volumes
- No blockage of burner slot with samples having a high salt concentration
- Synchronized with the autosampler for auto-dilution measurements
- \* Synchronization with the autosampler requires the optional micro sampling kit.

#### Example of micro sampling analysis


Examples of the measured waveforms (overlaid) and calibration curve for micro sampling analysis are shown to the right.

A 2-ppm Cu standard solution was prepared by auto-dilution using the autosampler. The autosampler can also be used to conduct dilution measurements of the sample. (Injection volume: 90 µL)





# **World-Class High-Sensitivity Furnace**



## Achieves World-Class Lower Limits of Detection

Advances in optics and a new graphite furnace design achieve improved lower limits of detection for furnace analysis (comparison with previous Shimadzu models). This superb analysis performance is possible in all fields.

#### Enhanced Sensitivity due to Graphite Furnace

Previous	New
Pb 0.08ppb	D.05ppb
Mn 0.02ppb	<b>0.01ppb</b>

### **High-Performance Autosampler**

- Mix and inject up to four sample types (diluted solution, standard solution, sample, matrix modifier, etc.). (Of course, unmixed samples can also be injected.)
- Select a fluororesin tube or pipette tip as the injection nozzle.
- Automatic dilution and re-analysis if the calibration curve concentration is exceeded.

#### Example of Automatic Dilution and Re-Analysis

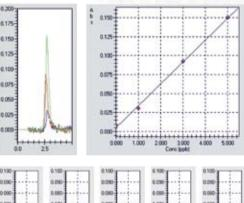
Analysis of cadmium (Cd): The maximum concentration of the calibration curve has been set to 1ppb. At 1.8ppb, the sample of [003] has exceeded the maximum concentration. As a resultit has been automatically diluted by 4 times and re-measured.

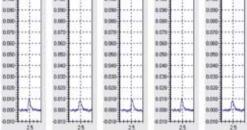
	Action	Sample ID	True Value (ppb)	Conc. (ppb)	Abe.	Pos.	VOL	Diluent R1	Reagent 1 R2	Total Volume	ASC DF	Actual Conc.	Actual Conc. Unit	Out of Control Remark
19	SPIKE1-2	@+100	0.2500	0.7661	0.3089	4	10	5	5	20		0.7661	ppb	( )
20	SPIKE1-A	001+0	0.2500	0.7558	0.3048	4	10	5	5	20		0.7558	ppb	
21		acu		Contraction of	0.7256	6	1	0		2			cit	
22		1007		11 mar	10.7777	6		9	0	1 3			100	
23	UNAC-AV	001		-	-	1	257	2.0	10	20			ayab C	LINK > 1,0000
24	UNK3-1	003		0.5231	0.2123	5	5	15	0	20	4.0000	2.0924	ppb	
25	UNK3-2	003		0.5047	0 2050	5	5	15	0	20	40000	2 0188	ppb	
26	UNK3-AV	003		0.5138	0.2086	5	5	15	0	20	4.000	2.0552	ppb	

## High-Sensitivity Application Data (Analysis of Selenium (Se))

Independent control of the gas flow through the graphite tube during atomization achieves extremely high-sensitivity measurements. (Japanese Patent 2067563)

> Measurement Example Showing High Sensitivity Analysis of 0 to 5 ppb selenium (Se): Sensitivity is adequate for 1 ppb measurements. (20  $\mu$ L injected volume, Pb modifier, pyro-coated graphite tube)





## Digital temperature control and electronic gas flow control enhance stability

Combination of a high-sensitivity optical sensor and unique digital temperature control technology achieves highly accurate temperature control in all temperature regions from drying to atomization. An electronic flow controller can precisely control the inner gas flow rate in 0.01 L/min units. These control techniques significantly enhance both the sensitivity and the data stability.

#### Measurement Example Showing High Stability

Analysis of 0.5 ppb lead (Pb): Approx. 5% relative standard deviation after 5 repeated measurements is adequate for quantitative analysis.

## Selecting the Graphite Tube



#### High-density graphite tube (P/N 206-50587) Can be used for all elements. Especially effective for low-boiling point elements (Cd, Pb, Na, K, Zn, Mg, etc.).



#### Pyro-coated graphite tube (P/N 206-50588) Effective for elements that readily form

carbides (Ni, Fe, Cu, Ca, Ti, Si, V, Mo, etc.)




#### Platform tube (P/N 206-50887-02)

Restricts chemical interference due to coexisting substances. Effective for the analysis of environmental samples and biosamples, such as sea water and industrial waste.

\* Depending on the state of the sample, some other combinations may be appropriate.



# **Improved Dual Atomizer System**



## Single Unit Handles High Concentration to Trace Analysis Samples

When attached to the AA-7000F, the optional AAC-7000 Auto Atomizer Changer\* creates an integral burner and furnace that remains permanently installed in the combustion chamber. It supports both flame analysis of high concentration samples and furnace analysis of trace samples, without changing the atomizer unit. The integral construction with the atomizer saves space.


\* The AAC-7000 cannot be attached to an AA-7000G instrument.

## New Atomizer Design Permits Easy Switching Between Flame and Furnace Measurements

- The new drive mechanism halves the switching time between flame and furnace measurements (comparison with previous Shimadzu models).
- The atomizer unit is switched automatically by software operation. No troublesome replacement of the atomizer unit is required. No need to disconnect pipes or wires.



Flame measurement: Burner head intersects the light axis (red line).



Furnace measurement: Furnace intersects the light axis (red line).

A single autosampler can be used for both flame and furnace measurements. Simply slide it left or right. No need to purchase two autosamplers.



Flame measurement



Furnace measurement

## Slim, Easy-to-Use Design

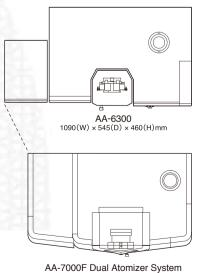
#### Smallest footprint for a full system

The system with a dual atomizer fits into a 960 mm width (including power supply for the graphite furnace atomizer), achieving the world's smallest installation footprint\* for a full system.

\* Shimadzu in-house investigation. Current as of November 2008.

Easily attach an autosampler Direct connection of the autosampler to the AA instrument minimizes the installation footprint and simplifies maintenance.





AA-7000F Dual Atomizer System 960 (W) × 588 (D) × 714 (H) mm

\* Dimensions do not include ASC-7000. Height (H) does not include protrusions.




Just slide the cover to the side for easy replacement of the hollow cathode lamps through the large opening.





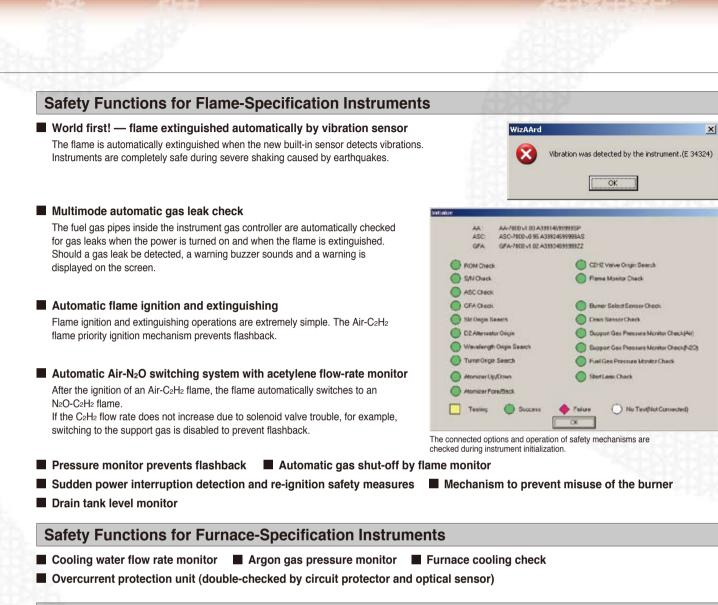
# **Advanced Safety Technology**



## **Comprehensive Safety Functions in Every System**

Safety is an extremely important consideration for flame atomic absorption spectrophotometers using acetylene gas. The AA-7000 Series instruments are the first\* ones in the world fitted with a vibration sensor as standard. They also incorporate a comprehensive range of safety mechanisms, including gas leak detectors.

\* Shimadzu in-house investigation. Current as of November 2008.



## Safety-Conscious Design

#### Flame-retardant materials

UL 94V-0-rated flame-retardant materials are used for the instrument external covers and atomizer unit. This superior design pays due consideration to safety.

#### Durable pipes and reliable couplings All pipes are selected for durability and used with highly reliable couplings.

#### Safe ignition switches

Clear window

through the large opening.

the chance of it being left open.

The switches perfectly fit finger contours and are positioned near the window. To prevent inadvertent operation, both switches must be pressed simultaneously to start ignition.

The large window permits observation of the

flame, and the burner can be easily accessed

The window closes when released to eliminate





# **Dual-Background Correction Functions**

The optimal background correction methods are installed as standard: high-speed self-reversal

These functions can correct for spectral interference in flame measurement. Selecting the optimal background correction method for each sample ensures accurate and reliable analysis results.

Samples suitable for the SR method

Samples with a complex matrix

(Containing a large quantity of a specific element as the main component)

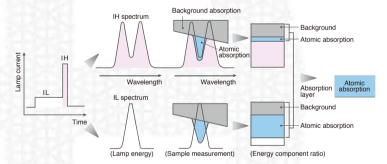
Samples suitable for the D<sub>2</sub> method

Purified water, tap water, environmental water, etc. Samples with a relatively simple matrix

### SR (high-speed self-reversal) method — accurate background correction over a wide range

#### Features

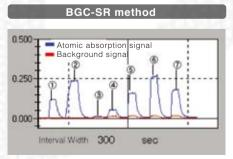
- 1. High-speed self-reversal (SR) correction is generally more accurate than deuterium lamp (D<sub>2</sub>) correction. As both atomic absorption and background absorption can be measured using a single lamp, the correction errors due to light-axis misalignment are extremely small. This is ideal for the quantitation of trace components in a matrix exhibiting complex background absorption, such as bio-samples and metals.
- 2. Permits background correction over the entire wavelength range from 185 nm to 900 nm.
- 3. This method can correct for spectral interference due to neighboring lines that can occur when a resonance line for another element exists near the analytical line for the target element. (See table on next page.)
- 4. As no polarizer is used, measurements are possible with low light losses and a high S/N ratio.
- 5. The rapid lamp lighting permits accurate measurement unaffected by emission noise in the atomizer.
- \* Hollow cathode lamp L-2433 is required to use the SR method. Hollow cathode lamp L-2433 can also be used for the D₂ method.



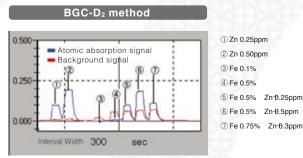
#### Principle

A small current IL (approx. 10 mA) and a large current IH (approx. 500 mA) are alternately passed through the hollow cathode lamp. The lamp emission spectrum when the large current flows has a depression in the center (self-reverse), due to self-absorption of the large number of sputtered atoms in the atom cloud, as shown in the diagram to the left. No significant atomic absorption is apparent and background absorption mainly occurs. Conversely, the lamp emission spectrum when the small current flows comprises a single narrow peak resulting from both atomic absorption and background absorption. By determining the difference between the two types of absorption, it is possible to accurately correct for the background absorption.

Examples suitable for SR method (where differences result between SR and D<sub>2</sub> methods) Example: Measurement of trace levels of zinc in iron (analysis of Zn in Fe solution)



The identical 0.5 ppm Zn solution is accurately corrected to the same absorbance at (2) and (6).



Due to inadequate correction, the absorbance is higher at (6) than at (2) for the identical 0.5 ppm Zn solution.



## method (SR method) and deuterium lamp method (D<sub>2</sub> method).

## Examples of elements and wavelengths causing spectral interference problems due to neighboring lines

P			
<b>Measured Element</b>	Analytical Line (nm)	<b>Coexisting Element</b>	Absorption Line (nm)
AI	309.28	Mg	309.30
As	193.76	Fe	193.73
Ca	422.67	Fe	422.64
Cd	228.80	Ni	228.84
Cu	324.75	Fe	324.73
Ga	294.36	Ni	294.39
Mg	285.21	Fe	285.18
Ni	232.00	Fe	232.04
Pb	217.00	Fe	216.95
Sb	217.58	Fe	217.55
Se	196.03	Fe	196.05
Si	251.61	Fe	251.69
Zn	213.856	Fe	213.8589

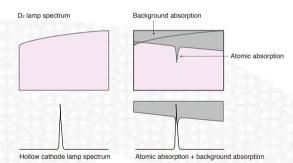
The SR method is suitable for samples containing elements that cause problems with spectral interference, as shown in the table to the left.

## D<sub>2</sub> (deuterium lamp) method — highly sensitive background correction

#### Features

- 1. Detection sensitivity is superior to the SR method. Therefore, this method is suitable for the analysis of samples with a simple matrix requiring high sensitivity, such as the measurement of trace levels of impurities in ultrapure water or environmental analyses.
- 2. As the lighting frequency is higher than with the SR method, it can eliminate noise due to emission components of the flame or graphite tube to permit accurate atomic absorption measurements.

#### 3. The original hollow cathode lamp can be used.

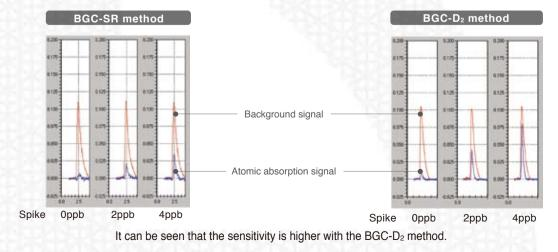


#### **Principle**

The deuterium lamp method involves lighting the hollow cathode lamp and the deuterium lamp alternately at high speed. After separation by the monochromator, the light from the deuterium lamp has a bandwidth from 0.1 to 5 nm. Therefore, an atomic absorption with a line width of only about 1/1000 nm is almost unobservable compared to the background absorption due to wide-bandwidth molecular absorption. However, as the light from the hollow cathode lamp has approximately the same bandwidth as the atomic absorption band, the total of the atomic absorption and the background absorption can be observed. With the deuterium lamp (D<sub>2</sub>) method, light from both sources passes through the atomizer. The difference in absorbance is determined to conduct background correction.

#### Examples suitable for D<sub>2</sub> method (where no difference results between SR and D<sub>2</sub> methods)

Example: Measurement of trace levels of lead in 2% NaCl solution by molecular absorption (analysis of Pb in 2% NaCl solution)



# **Clear, Easy-to-Use Software**

## Features of the WizAArd Software

The WizAArd software used with the AA-7000 runs under Windows Vista/XP.

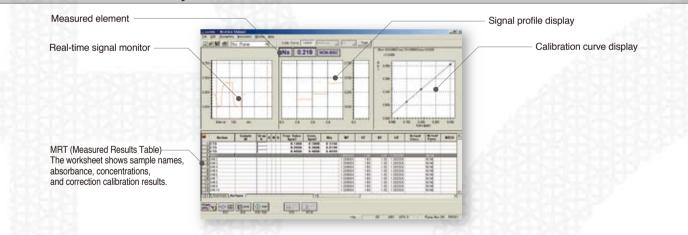
## Wizard Functions Make Setting the Conditions So Simple That Even a Novice Can Do It.

Just set the measurement conditions using WizAArd to complete the general settings.

The initial settings can also be completed simply by following the Wizard procedures.



## Measurement Screen Layout Shows Measurement Status at a Glance



## Lamp History Function Assists with Lamp Management

The accumulated operation time for each lamp displayed on the lamp registration screen assists with lamp service life management. Multiple lamps for the same element are differentiated using lamp IDs.

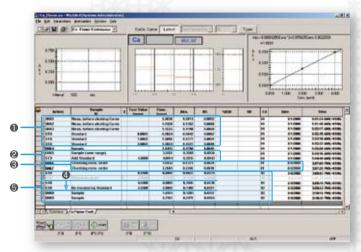
	Lamp ID	lisees	Lung Type	L.F.	Used True	-	Judge	Corvnerd	Lock	-	0K
	02		104	500	ac	les .	OK .		0	Ц.	
	Agri	Ag	Notes	3000	0C	mATes.	OK		H		Carcel
	A01	- 14	Numm	\$000	0¢	mATES.	OR.			1 5	- · · · · · · · ·
	April	AL	Nummer	3000	ac.	mATes.	OF		0		Deat
	Auri	Au	Normal	5000	ac.	mATes.	OK.		- E	1 14	
	0-1	0	Numm	\$000	ac.	mA/Ten	OR.		10		Delota
	0e-1	Da .	Norte	6000	0¢	mA.Ten	OE.			Parter	
	De-1	De	Normal	5000	ac.	mA/Tes	OR.				1.14
	01-1	0	Normal	6000	0¢	mATes-	OK.				Drit
ġ.	Ce-1	Ća .	None	8000	00	mATes	OK		0		
1	04-1	64 68	Norte	6000	ac.	mAfes	OE		10		
2	Ce-1	ća .	North	8000	0.0	mATes.	OF				
<b>b</b>	0-1	0	Norte	6000	0¢	mA/Tex	OR.		0		
14	1434	¢v.	North	4000	ac	mAtes	OK.				
15	0.01	Ća –	Norm	5000	0C	mAfes	OR.		10		



### **Software Provides Comprehensive Information Displays and Flexible Settings**

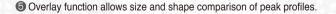
### Identical software operation for flame and furnace measurements

- Even if the calibration curve is created after sample measurements, concentration calculations can be conducted on past data. This allows trial measurements to be directly used as actual measurements.
- Extrapolation of calibration curve range. If the sample concentration exceeds the calibration curve range, additional measurements can be performed on standard solutions to re-calculate the concentration.
- Use existing calibration curves for measurements. Useful for sample concentration order checks and for checking the instrument sensitivity.
- One-touch re-measurement operation. No need to repeat the measurement from the beginning.
- Create and save multiple calibration curves on a single worksheet. Select the appropriate calibration curve for the sample concentration and composition.



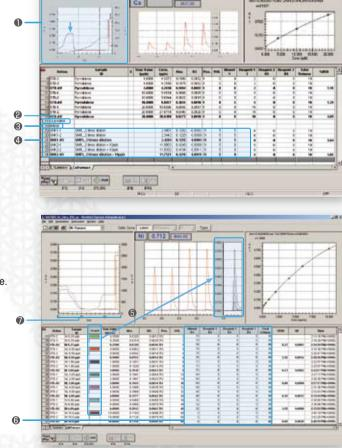
### Combining a high-performance autosampler simplifies advanced settings

- Real-time drying and ashing progress display for furnace measurement
- A higher temperature cleaning operation than the cleaning stage can be added for each measurement. This reduces the graphite tube memory effect. Tube deterioration is reduced by minimizing the cleaning operations.
- Add optional autosampler rinsing operations to ensure adequate rinsing of the autosampler after completing the measurement of high-concentration samples.
- Set up sample dilution and spike-and-recovery tests on the same screen.



6 Large-volume injection permits high-sensitivity measurements.

Precision control of drying and ashing temperatures reduces analysis time.



# **Supports System Management and Accuracy**

### FDA 21 CFR Part 11 Compliance

- A combination of enhanced WizAArd software with Shimadzu's network-compatible CLASS-Agent data management software supports FDA 21 CFR Part 11 Compliance.
- WizAArd used alone provides comprehensive system policy setting, user management, log browser, audit trail, and electronic signature system management functions.
- Hardware validation software installed as standard.

### **Comprehensive Data Management Functions**

#### System Policy CLASS-Agent (Option) The system policy settings allow advanced Connection to CLASS-Agent permits password and lockout settings. The levels efficient, long-term database management can be set in stages from "unrestricted" to of large amounts of analysis data. "Part 11 compatible' elfes. lavinum Password Apr educt Settings for FC3 avited it set to D Index Depter - ---locked lietnes the line oen Attenet Linit Undersided in seriors C Incluse Senten = == # of Levels for Duplicate Password II Ξ No digilizate password checking if set to 0. Administration $(\mathbf{O})$ Operation Validation Evstern Fo 趋 ø Password Users Groups Group Name Description H/W Admi. Method De. Instrument Configuration, Control and Adjustm. Method Developme Data Acquisition and Data Analysis JAVE CPT a) tau for ta • Hed Days Ton Add. Assigned Right en | Bete | Time | Cade |Harr Mone| A キャンセル 487 Que | 149

User Management User management restricts the users of the system. It registers each user to determine how each one uses the software.

#### Log Browser

The log browser easily displays a variety of logs to check the system modification history and other log information.

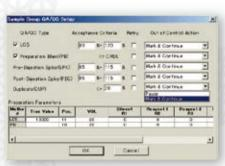
# Management

## Accuracy Management (QA/QC) Functions Permit User Level Management, Audit Trail, and Electronic Signatures

#### QA/QC compatibility

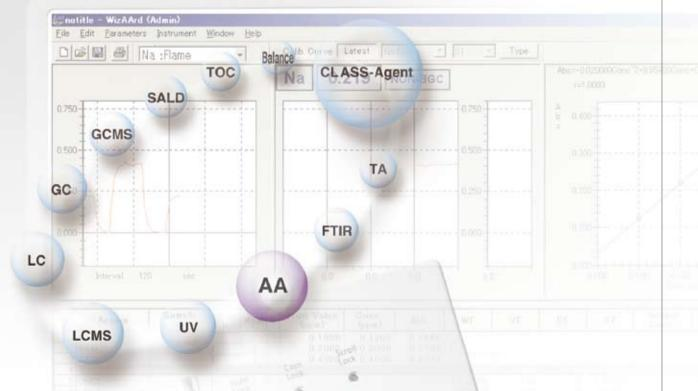
The QA/QC functions permit accuracy management.





#### Hardware validation software installed as standard

The hardware validation software makes it simple to evaluate the instrument performance. When combined with the autosampler, it automatically determines the wavelength accuracy, noise level, baseline drift, absorbance and repeatability, and prints out the results of comparison with the pass criteria.



\* Data from all Shimadzu analytical instruments can be centrally managed by CLASS-Agent.



## **Common to All AA-7000 Series Models**

Part Name	Quantity	Cat. No.
Cable set	1	071-60816-12
Cards (set of 10)	1	206-52046-91
Instruction manual	1	206-97176
Inspection report	1	206-77551-02
Safety inspection sheet (safety instruction)	1	206-97225
Declaration of conformity, explanatory notes (ISO-9001)	1	228-30164
Warranty label	1	037-70238-01
Registration form	1	221-40500
Serial number label	3	206-57770

\* The PC, monitor, printer, hollow cathode lamps, high-temperature burner head, pressure regulator and compressor are not included in the standard configuration.

## **AA-7000F Standard Parts List**

Part Name	Quantity	Cat. No.
Hose ASSY (for air supply)	1	206-50389-91
Hose ASSY (for C <sub>2</sub> H <sub>2</sub> gas supply)	1	206-50389-92
Hose clamp (16 mm)	2	037-61019
Cleaning wire	1	201-79229-01
Sampling tube (PTFE)	2	204-05899-01
Sampling tube (for organic solvent samples)	1	206-50772-91
Polyethylene tubing, No. 3	1 (0.3m)	200-31328-01
Polyethylene tubing, 8 × 1 (drain tubing)	1 (2.4m)	016-43201-02
Drain ASSY	1	206-77413-91
Grease (in cup)	1	206-50442-91
Funnel	1	206-77243-91
Declaration of conformity, English version (ISO-9001)	1	206-84934-66

## AA-7000G Standard Parts List

Part Name	Quantity	Cat. No.
Declaration of conformity, English version (ISO-9001)	1	206-84934-67
Furnace mounting plate	1	206-77704

\* GFA-7000 is not included in the standard configuration.

### **Personal Computer / Monitor**

Operating system	Microsoft Windows Vista Business or XP Professional	
CPU	Intel® Celeron 420 (1.60 GHz) or higher	
RAM	1 GB or higher (Vista) or 512 MB or higher (XP)	
Monitor	XGA (1024 × 768 dots) or higher	
Storage device	One CD-ROM drive (for installing software) Requires 60 MB min. hard disk space for installation	
I/O port	One serial port (for AA control)	

\* Windows is a registered trademark of Microsoft Corp., U.S.A.

## For Flame Analysis

Part Name	Cat. No.	Remarks
High-temperature burner head	206-77530-91	Made of pure titanium. Air-cooled. 5 cm slot for N2O-C2H2 flame
		•Extremely corrosion-resistant
T		•Can also be used for Air-C2H2 flame.
Flow meter kit	206-77617-91	Float-type flow meter for support gas
		Dimensions: 250 W × 130 D × 170 H mm
Sample platform	206-77655-91	Vial mounting platform: 220 W × 95 D mm
		Vial positions: 5-step switching
Air compressor	208-91753-91	100 VAC, 50/60 Hz, with mist separator
Low-noise air compressor	208-91750-31	100 VAC, 50/60 Hz, with mist separator
Mist separator kit	206-52458-91	Required if using an air compressor other than above.
YR-71 compressed gas regulator	040-72020-01	For C <sub>2</sub> H <sub>2</sub>
MAF-85S compressed gas regulator	040-72019-11	For dinitrogen oxide gas
	206-77540-91	Required to use the flame micro sampling method. ASC-7000 and
Micro sampling kit	200-77540-91	ASK-7000 (or ASC stand kit) are also required.

## For Furnace Analysis

Part Name	Cat. No.	Remarks
GFA-7000 graphite furnace atomizer 206-77700-XX		Specifications Heating control system: Drying: Digital current control (with automatic temperature calibration function) Ashing, atomization: Digital temperature control via optical sensor
		Heating temperature range: Ambient to 3000 °C Inner gas type: Dual automatic switching type Inner gas flow rate: 0 to 1.50 L/min, 0.01 L/min increments Ar gas: 3.5 L/min max. Cooling water: Cooling water circulation unit or tap for process water Water temperature: 10 to 30 °C, flow rate: 0.6 to 1.5 L/min * Separately order the parts below.
High-density graphite tube	206-50587	
High-density graphite tube	200 00001	
Pyro-coated graphite tube	206-50588	Select one of the three types of graphite tubes according to the aim of the analys
		Select one of the three types of graphite tubes according to the aim of the analys
Pyro-coated graphite tube	206-50588	Select one of the three types of graphite tubes according to the aim of the analys Argon gas cylinder
Pyro-coated graphite tube Platform tube	206-50588 206-50887-02	
Pyro-coated graphite tube Platform tube MAF-106S compressed gas regulator	206-50588 206-50887-02 040-72019-21 044-01809-03	Argon gas cylinder
Pyro-coated graphite tube Platform tube MAF-106S compressed gas regulator CA-1112 cooling water circulation unit	206-50588 206-50887-02 040-72019-21 044-01809-03	Argon gas cylinder For cooling GFA, 100 VAC, 50/60 Hz
Pyro-coated graphite tube Platform tube MAF-106S compressed gas regulator CA-1112 cooling water circulation unit Parts for cooling water co	206-50588 206-50887-02 040-72019-21 044-01809-03 nnections	Argon gas cylinder For cooling GFA, 100 VAC, 50/60 Hz Operational temperature range: -10 to +40 °C

## Autosampler

Part Name	Cat. No.	Remarks
ASC-7000 autosampler	206-77600-XX	Specifications
For flame analysis	Fortunace analysis	System: Flame / furnace Function: Zero-point detection, auto rinse, auto diagnosis, random access Maximum reagent / sample positions: Reagents: 8 positions, samples: 60 positions * Separately order the parts below.
ASC stand kit	206-77650-91	Required to mount ASC-7000 to conduct flame analysis only.
ASK-7000 extension unit for furnace analysis	206-77550-91	Permits both flame and furnace analysis.
Nozzle ASSY, HVG	206-67563	Required to use ASC-7000 and HVG-1.

## Dual Atomizer System

Part Name	Cat. No.	Remarks
AAC-7000 auto atomizer changer	206-77701-91	Required to add GFA-7000 to AA-7000F to conduct furnace analysis. Permits automatic burner position setting for flame analysis with AA-7000F.

## Hollow Cathode Lamps

Part Name	Cat. No.	Remarks
L-233 series	200-38422-XX	
L-2433 series	200-38456-XX	For SR method

## **Other Accessories**

Part Name	Cat. No.	Remarks
Analog output cable	206-77707-91	Used for analog output to a pen recorder, etc. One cable required per channel (atomic absorption/energy signal, background signal).

## For High-Sensitivity As, Se, Sb Analysis

Part Name	Cat. No.	Remarks
HVG-1 hydride vapor generator	206-17143-XX	<ul> <li>Environmental standards prescribe the hydride generation method as one method of As, Se, and Sb analysis.</li> <li>1. Used with the AA-7000 Series, HVG-1 permits the rapid and accurate quantitation of elements such as As, Se, Sb, Sn, Te, and Bi at several-ppb levels.</li> <li>2. Used with an ASC-7000 autosampler, it permits the automated serial analysis of up to 60 samples.</li> <li>* Nozzle ASSY, HVG (PNI: 206-67563) is required to use HVG-1 with an ASC-7000 Series instrument. Order separately.</li> </ul>
10 MET 10		<ul> <li>Specifications</li> <li>Measurement method: continuous flow</li> <li>Sample consumption: 0 to 7 mL/min, variable</li> <li>Reagent consumption: 0 to 2.5 mL/min, variable</li> <li>Atomizer: Heated absorption cell (heated by Air-C2H<sub>2</sub> flame in standard system)</li> <li>Carrier gas: Ar pressure: 3.2 kg/cm<sup>2</sup>, consumption: 70 mL/min</li> <li>Power requirements: 100, 115, 220, 240 VAC, 30 VA, 50/60 Hz</li> <li>Dimensions: 340 W × 220 D × 200 H mm</li> <li>Standard Major Items</li> <li>Hydride vapor generator, absorption cell (P/N: 200-66584-03)</li> <li>Reagent bottles (P/N: 204-09363-01), gas hose, drain tube, etc.</li> </ul>

## For Higher Sensitivity with the Hydride Generation Method

Part Name	Cat. No.		Remarks
SARF-16C atomic muffle furnace (Electronic Cell Heater)	208-97249	<ol> <li>This dedicated furnace permits higher sensitivity measurements using the hydride vapor generator than the flame heating method.</li> </ol>	
$\bigcap$		temperature. 3. Good temp to overheating	rature controller provides optimal control of the quartz cell erature reproducibility. Extends cell life by preventing damage due g. ffler cannot be used when an AAC-7000 is installed on an AA-7000F.
Ce	Temperature sensor	Specification	ons
		Furnace	Dimensions: 170 W × 110 D × 110 H mm I.D.: ø25 × 170 mm Heater: PYROMAX DS
	mic absorption ctrophotometer	Controller	Operational temperature range: Ambient to 1100 °C Temperature regulation range: ±2.5 °C Load capacity: 1000 W max. Power requirements: 100 VAC, 400 VA, 50/60 Hz
		* Use a stepdow	n transformer in regions that do not have a 100 V power supply.
	206-52135-91	For AA-7000F	:
Mounting adaptor	206-83755-91	For AA-70000	5

## For High-Sensitivity Hg Analysis

Part Name	Cat. No.	Remarks
IVU-1A mercury vaporizer unit	206-21932-XX	This mercury vaporizer unit permits analysis using the reduction vaporization atomic absorption method. It permits easy, high-sensitivity water quality analysis.
		<ul> <li>Specifications</li> <li>Vaporization method: reduction vaporization with a reducing agent Measurement method: recirculation</li> <li>Flow cell: optical path length 100 mm (with quartz window)</li> <li>Sample volume: 250 mL max.</li> <li>Exhaust contamination prevention: adsorption trapping in mercury trap bottle Dimensions: 200 W × 288 D × 287 H mm</li> <li>Weight: Approx. 10 kg</li> </ul>
		■ Standard Major Items MVU-1A unit: 1 Reaction vial (P/N: 200-93018): 5 Reaction vial lid (P/N: 204-21989): 2 Stirrer tip (P/N: 046-00617-06): 10 Mercury trap bottle (P/N: 038-00218): 1 *Separately order the parts below. - Gas flow cell (P/N: 201-98687) - Holder for gas flow cell (P/N: 206-77703-91) - Hg hollow cathode lamp (P/N: 200-38422-28)

## **ICP Emission Spectrometers**



#### Remarks

Offers both high throughput and easy analysis. Does not require processing of large data volumes, such as spectral line selection, which was problematic with the conventional Multi-ICP. Various assistant functions allow anyone to rapidly perform accurate analysis.

Light source: Axial observation, compatible with mini torch Monochromator / detector: Echelle CCD Wavelength range: 167 to 800 nm (using vacuum monochromator)



## Specifications

## Main Unit

## Basics

Dasics					
	Wavelength range	185.0 to 900.0 nm			
	Monochromator	Aberration-corrected Czerny-Turner mounting			
	Bandwidth	0.2, 0.7, 1.3, 2.0L nm (4-step automatic switching)			
	Detector	Photomultiplier tube			
Optics	Optics	Optical double-beam			
	Background correction method	●BGC-SR (high-speed self-reversal method) (185.0 to 900.0 nm) ●BGC-D2 (D₂ lamp method) (185.0 to 430.0 nm)			
	Number of HC lamps	6-lamp turret, 2 lamps simultaneously lit (1 for measurement, 1 warming up for next measurement)			
	Lamp mode	EMISSION, NON-BGC, BGC-D <sub>2</sub> , BGC-SR			
	Software requirements	Microsoft Windows Vista Business / XP Professional			
	Parameter setting	Wizard method			
	Measurement mode	Flame continuous method, flame micro sampling method, furnace method, flame emission method			
	Concentration computation mode	•Calibration curve method (select primary, secondary, tertiary) •Standard addition method, simple standard addition method (primary expression)			
	Repeat analysis	Up to 20 repetitions. Mean value, standard deviation (SD) and coefficient of variation (RSD) display Automatic exclusion of deviant values by setting SD and %RSD			
	Baseline correction	Automatic correction of baseline drift by offset correction in peak height / peak area modes.			
	Signal processing segment setting	Signal processing segments can be changed in peak height / peak area modes.			
	Sensitivity correction	Automatic calibration curve correction function using sensitivity monitoring			
Data processing	Analog output	2 channels (atomic absorption/energy signal, background signal) Output range: 5.0, 2.5, 1.25, 0.625 Abs./V (each settable in 4 stages) Fixed at 1 V F.S. in EMISSION mode.			
	Tabular data processing	Final concentration calculations based on sampled volume, dilution rate, fixed volume, and factor inputs			
	Recall of parameters	Template functions available			
	Procedure/result display	MRT (Measurement Results Table) worksheet			
	Report generation	Summary report			
	QA/QC	Select whether to continue or discontinue measurements based on results of evaluation on coefficient of correlation, %RSD, ICV-ICB, CCV-CCB, PB, LCS, SPK, PDS, and DUP.			
	Re-analysis	Select whether on not to conduct re-analysis.     Automatic dilution and re-analysis of unknown samples via autosampler (flame micro sampling method, furnace method)			
	Digital recording	Management by login ID and password      Control user access authority by user level     Log record      Audit trail      Electronic signatures			
Power requ	uirements	Choose from 100, 120, 220, or 230 VAC, 50/60 Hz (Power is required separately for the personal computer.)			
· · · ·	s and weight				
Ambient te	mperature / humidity	10 to 35 °C, 20 to 80% (less than 70% when temperature is higher than 30 °C)			
1.11.1.1		No. of the second secon			

## Flame

	Туре	Air-cooled pre-mix type
	Burner head	Titanium 10 cm slot (5 cm titanium slot for N2O-C2H2 flame available as an option)
	Nebulizer	Pt-Ir capillary      PTFE orifice      eceramic impact bead (capable of handling hydrofluoric acid)
	Chamber	Engineering plastics
Burner		•AA-7000F/AA-7000G
unit		Lateral/vertical manual adjustment
	Positioning	AA-7000F (with an optional auto atomizer changer mounted)
		Automatic flame/furnace switching by motor · Automatic search of optimum burner height
	Angle adjustment	0 to 90° (Angle adjustment is not possible if the optional auto atomizer changer and GFA-7000 are both installed.)
	Flow rate control	Automatic fuel gas flow rate setting (0.1 L/min step)      Automatic search of optimum gas flow rate
Gas control	Safety measures	Automatic gas leak check +Automatic Air-N <sub>2</sub> O switching as C <sub>2</sub> H <sub>2</sub> flow rate increases +Flame monitor •Prevention of wrong burner head use     Gas pressure monitor •Drain tank level monitor •Automatic flame extinction upon power outage or sudden power interruption     •Automatic flame extinction via flame vibration sensor •Internal fan stop sensor

## Furnace (GFA-7000)

Heating temperature range	Ambient to 3,000 °C
Heating control system	Drying: Digital current control with automatic temperature calibration function     Ashing, Atomization: Digital temperature control via optical sensor
Setting heating conditions	<ul> <li>Maximum 20 stages •Heating mode: RAMP/STEP •Inner gas type: Dual automatic switching type</li> <li>High-sensitivity mode setting •Enrichment in furnace: Maximum 20 times</li> <li>Optimum temperature program search support function •Inner gas flow rate: 0 to 1.50 L/min</li> </ul>
Safety measures	Cooling water flow rate monitor •Gas pressure monitor •Overcurrent protection unit (double check by circuit protector and optical sensor)     Furnace block cooling check
Positioning	AA-7000F/AA-7000G     Lateral/vertical manual adjustment     AA-7000F (with an optional auto atomizer changer mounted)     Automatic flame/furnace switching by motor
Power requirements	200, 220, 230, or 240 VAC ±5%, 6000 VA, 50/60 Hz
Dimensions and weight	260 W × 560 D × 510 H mm, 46 kg

## Autosampler

### **Common Specifications**

Control	RS-232C communication control from AA unit		
Maximum reagent / sample positions	Reagents: 8 positions Samples: 60 positions (random access available with reagents or samples)		
Rinse water bottle	2L		
Power requirements	Choose from 100, 120, 220, or 230 VAC, 50 VA, 50/60 Hz		

#### **Flame Continuous Method**

Functions	Zero-point detection, auto diagnosis, auto rinse, random access		
Sample volume	Sample vials: 15 mL, reagent vials: 53 mL		
Nozzle rinse	Solvent rinse aspiration method		
Dimensions and weight	Sampler: 340 W × 280 D × 270 H mm, 8 kg Controller (including stand): 260 W × 200 D × 320 H mm, 7 kg		

#### Furnace Method / Flame Micro Sampling Method

Functions	Zero-point detection, auto diagnosis, auto rinse, auto mixing, random access		
Sample volume	Sample vials: 2 mL, reagent vials: 20 mL		
Nozzle rinse	Solvent rinse discharge method		
Sampling functions	Dilution function, reagent addition function		
Syringe	250 μL		
Injection volume	2 to 90 μL		
Repeatability	1%RSD (20 μL)		
Carryover	Rinse port: Less than 0.0001 Mixing port: Less than 0.00001		
Mixing port rinse	Solvent rinse discharge method, solvent discharge and rinse with next sample		
Mixing function	Performed in mixing port. Maximum mixture volume: 0.6 mL		
Maximum number of mixing reagents added	Up to 4 solutions Number of solutions possible for mixing Calibration curve method: 5 solutions max. (sample + 4 types of reagents) Standard addition method: 6 solutions max. (sample + standard solution + 4 types of reagents)		
Auto dilution / re-analysis	For measurement result on unknown samples: · If extrapolation of calibration curve is possible: automatic calculation of dilution rate and dilution to bring concentration within calibration curve rang · If extrapolation of calibration curve is not possible: dilution rate fixed at 10x		
Dimensions and weight	Sampler (including sliding parts): 340 W × 280 D × 400 H mm, 11 kg Controller: 235 W × 110 D × 240 H mm (built into GFA-7000), 6 kg		

#### **Required Software Operation Environment**

Shimadzu recommends the PC and monitor in the PC Set for AA-7000 Series with WizAArd Software Pre-Installed. Purchase a printer separately. The personal computer and monitor specifications are as follows.

Operating system	Microsoft Windows Vista Business / XP Professional		
CPU	Intel® Celeron 420 (1.60 GHz or higher)		
RAM	1 GB or higher (Vista) or 512 MB or higher (XP)		
Monitor	XGA (1024 × 768 dots) or higher		
Storage device	One CD-ROM drive (for installing a software)		
	Requires 60 MB min. hard disk space for AA installation.		
I/O port	One serial port (for AA control)		
Peripheral device	Monitor, keyboard, mouse, printer		

\* Notes

The PC, monitor and printer are not included in the standard configuration. Prepare them separately. The ASC-7000, ASK-7000 and GFA-7000 are optional accessories.

The separately available micro sampling kit is required for the flame micro sampling method.

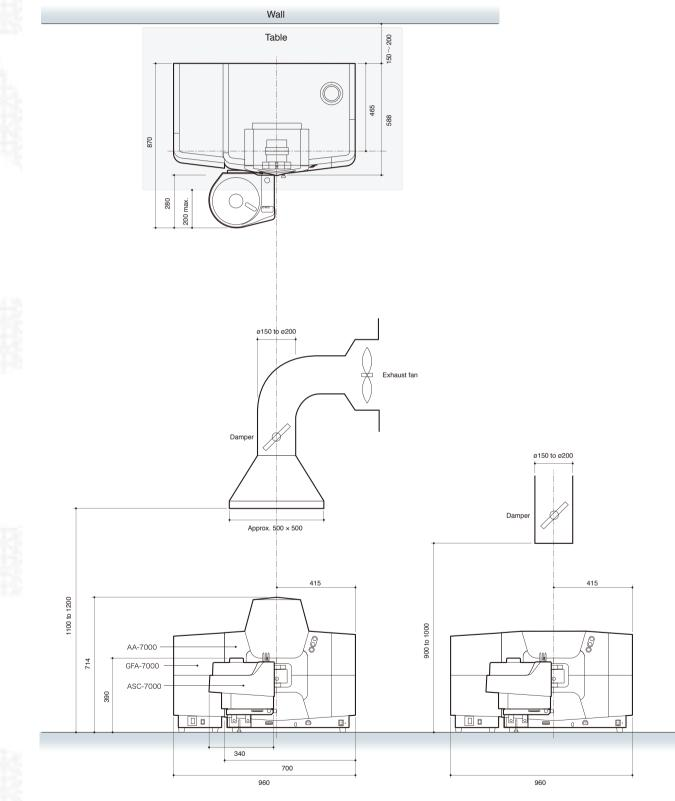
Microsoft Windows Vista Business or XP Professional is required to run the AA-7000 Series software.

· Microsoft Windows Vista Business and XP Professional are registered trademarks of Microsoft Corp., U.S.A.

The AA-7000 Series does not conform to IEC60601 — Medical Electrical Equipment.

**Installation Conditions** 

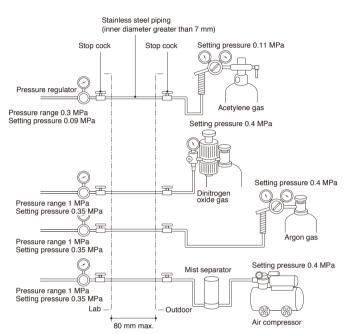
## Dimensions



Both for flame analysis and furnace analysis

For furnace analysis

Make sure all required equipment is available before starting instrument installation. See the installation guidelines for details.



Operating	Temperature range	10 to 35 °C
environment	Humidity range	20 to 80% (less than 70% when temperature is higher than 30 °C
Testing bench		1500 mm min. (W) × 700 mm min. (D)
		Withstand load: 200 kg *1, 2
<b>A</b>	Material	Stainless "3
Gas tube	Dimensions	7 mm min. I.D. × 80 mm min. (L)
	Acetylene	Cylinder: 0.11 MPa
		Lab: 0.09 MPa
Gas supply	Air	Compressor: 0.4 MPa
pressure		Lab: 0.35 MPa
(set secondary	Dinitrogen oxide	Cylinder: 0.4 MPa
pressure)		Lab: 0.35 MPa
	Argon	Cylinder: 0.4 MPa
		Lab: 0.35 MPa
	Material	Stainless
Exhaust duct	Dimensions	For flame: Approx. 500 mm W × 500 mm D
		For furnace: ø150 mm to ø200 mm
	Intake capacity	For flame: 600 to 1200 m3/hr
		For furnace: 10 to 180 m³/hr
Cooling water (GFA-7000)		Cooling water circulation unit or tap-water equipment '4
*2 Maintain a fre *3 Do not use pi pipes for ace	e maintenance space pes containing copper tylene.	er stand recommended of 150 to 200 mm to the sides and rear of the instrument. ; silver, gold, mercury (or alloys containing these metals) a ure that it meets the specifications below.

Compatible faucet	Faucet 13 or 12 to 15 mm O.D. rimmed faucet	
Water temperature	10 to 30 °C	
Water flow rate	0.6 to 1.5 L/min	
Supply pressure	0.08 to 0.15 MPa <sup>-5</sup>	
Supply port	7 mm min.	

\*5 If the supply pressure exceeds 0.17 MPa, use the optional Regulator ASSY.



 $\label{eq:compared} \mbox{Example of recommended piping for the atomic absorption system}$ 



Founded in 1875, Shimadzu Corporation, a leader in the development of advanced technologies, has a distinguished history of innovation built on the foundation of contributing to society through science and technology. We maintain a global network of sales, service, technical support and applications centers on six continents, and have established long-term relationships with a host of highly trained distributors located in over 100 countries. For information about Shimadzu, and to contact your local office, please visit our Web site at **www.shimadzu.com** 



SHIMADZU CORPORATION. International Marketing Division 3. Kanda-Nishikicho 1-chome, Chiyoda-ku, Tokyo 101-8448, Japan Phone: 81(3)3219-5641 Fax. 81(3)3219-5710 URL http://www.shimadzu.com